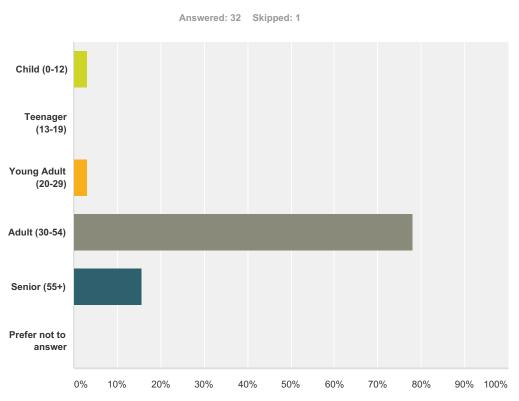


Q1 Your gender.

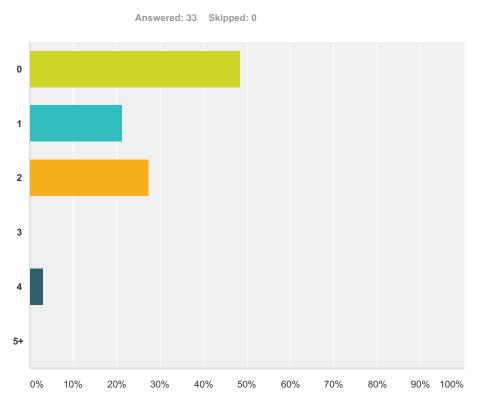
Answer Choices	Responses	
Male	33.33%	11
Female	63.64%	21
Other	3.03%	1
Prefer not to answer	0.00%	0
Total		33



Answer Choices	Responses	
Child (0-12)	3.13%	1
Teenager (13-19)	0.00%	0
Young Adult (20-29)	3.13%	1
Adult (30-54)	78.13%	25
Senior (55+)	15.63%	5
Prefer not to answer	0.00%	0
Total		32

Q2 Your age

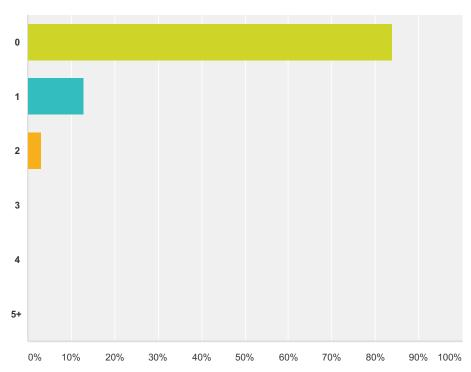
Q3 Number of children (0-12) living in your home.



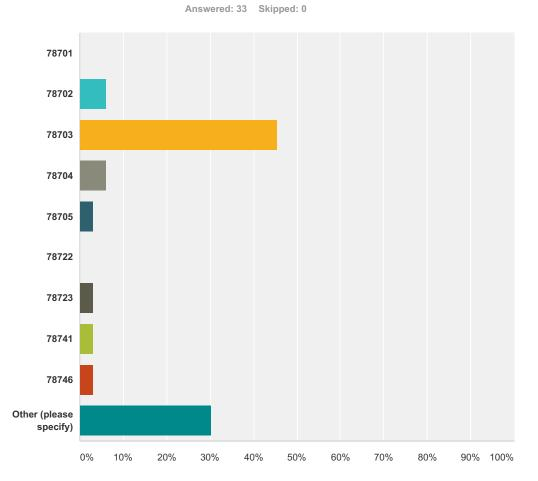
Answer Choices	Responses	
0	48.48%	16
1	21.21%	7
2	27.27%	9
3	0.00%	0
4	3.03%	1
5+	0.00%	0
Total		33

Q4 Number of teenagers (13-19) living in your home.

Answered: 31 Skipped: 2

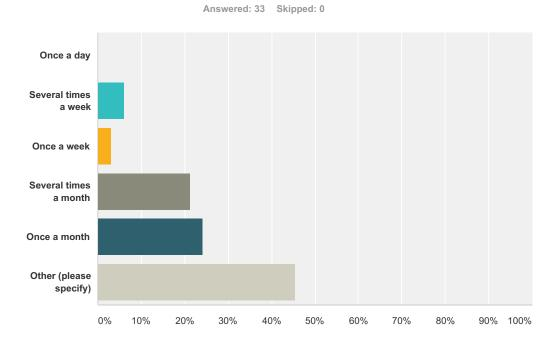


Answer Choices	Responses
0	83.87% 26
1	12.90% 4
2	3.23% 1
3	0.00% 0
4	0.00% 0
5+	0.00% 0
Total	31



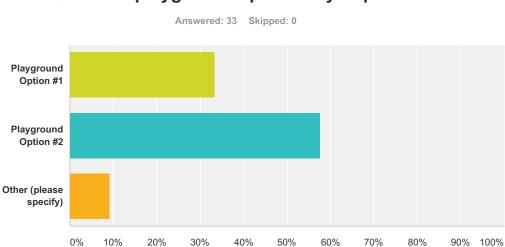
Q5 What is your zip code?

Answer Choices	Responses	
78701	0.00%	0
78702	6.06%	2
78703	45.45%	15
78704	6.06%	2
78705	3.03%	1
78722	0.00%	0
78723	3.03%	1
78741	3.03%	1
78746	3.03%	1
Other (please specify)	30.30%	10
Total		33



Q6 How often do you visit Eilers Park?

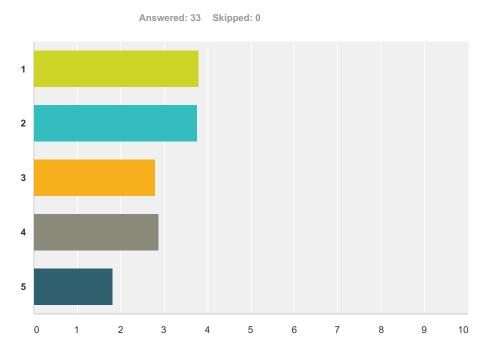
Answer Choices	Responses	
Once a day	0.00%	0
Several times a week	6.06%	2
Once a week	3.03%	1
Several times a month	21.21%	7
Once a month	24.24%	8
Other (please specify)	45.45%	15
Total		33



Q7 Which playground option do you prefer?

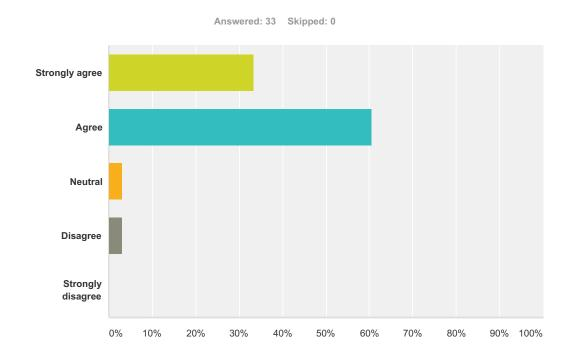
Answer Choices	Responses
Playground Option #1	33.33% 11
Playground Option #2	57.58% 19
Other (please specify)	9.09% 3
Total	33

Q8 Rate these playground options in order of importance to you. 1 being the most important and 5 the least.



	Swings	Turtle structure	Slide	Climbing structure	Natural play elements	Total	Weighted Average
1	18.18%	6.06%	6.06%	18.18%	51.52%		
	6	2	2	6	17	33	3.79
2	9.09%	3.03%	12.12%	54.55%	21.21%		
	3	1	4	18	7	33	3.76
3	18.18%	27.27%	24.24%	18.18%	12.12%		
	6	9	8	6	4	33	2.79
4	15.15%	18.18%	45.45%	6.06%	15.15%		
	5	6	15	2	5	33	2.88
5	37.50%	46.88%	12.50%	3.13%	0.00%		
	12	15	4	1	0	32	1.81

Q9 Do you agree that the proposed concept aligns with the following goals established for Eilers Park?1) Increase shade cover at playground and picnic areas2) Create a sense of place complementary to Deep Eddy Pool3) Provide family and group oriented amenities4) Incorporate nature base play elements5) Address invasive species6) Improve site visibility and wayfinding from the Deep Eddy parking lot



Answer Choices	Responses	
Strongly agree	33.33%	11
Agree	60.61%	20
Neutral	3.03%	1
Disagree	3.03%	1
Strongly disagree	0.00%	0
Total		33