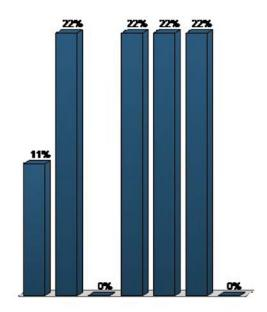
Session Name: New Session 4-21-2015 7-36 PM

Date Created:	4/21/2015 7:09:23 PM	Active Participants:	10 of 10
Average Score:	0.00%	Questions:	15

Results by Question

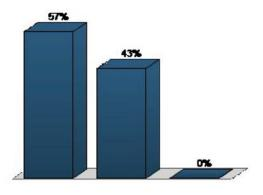
1. Test question: My favorite color is:(please raise your hand if you don't see a green light on your keypad) (Multiple Choice)

	Responses	
	Percent	Count
Red	11.11%	1
Orange	22.22%	2
Yellow	0%	0
Green	22.22%	2
Blue	22.22%	2
Purple	22.22%	2
Other	0%	0
Totals	100%	9

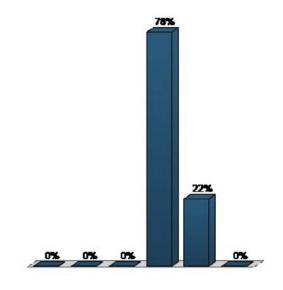


2. You are: (Multiple Choice)

	Responses		
	Percent Count		
Male	57.14%	4	
Female	42.86%	3	
Prefer not to answer	0%	0	
Totals	100%	7	

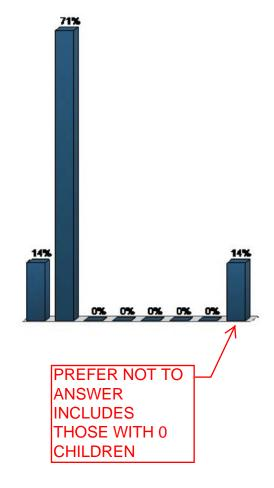


	Responses	
	Percent	Count
Child (0-12)	0%	0
Teenager (13-19)	0%	0
Young Adult (20-29)	0%	0
Adult (30-54)	77.78%	7
Senior (55+)	22.22%	2
Prefer not to answer	0%	0
Totals	100%	9

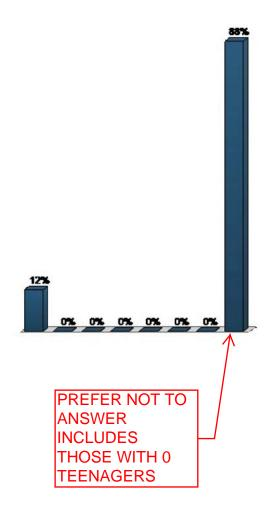


4. Number of children (0-12) living in your home: (Multiple Choice)

	Responses	
	Percent	Count
1	14.29%	1
2	71.43%	5
3	0%	0
4	0%	0
5	0%	0
6	0%	0
7+	0%	0
Prefer not to answer	14.29%	1
Totals	100%	7

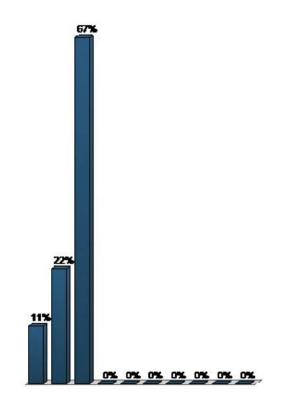


	Responses	
	Percent	Count
1	12.5%	1
2	0%	0
3	0%	0
4	0%	0
5	0%	0
6	0%	0
7+	0%	0
Prefer not to answer	87.5%	7
Totals	100%	8



Other (raise

	Responses	
	Percent	Count
78701	11.11%	1
78702	22.22%	2
78703	66.67%	6
78704	0%	0
78705	0%	0
78722	0%	0
78723	0%	0
78741	0%	0
78746	0%	0
ther (raise your hand for a comment card)	0%	0
Totals	100%	9



Page 4 of 11

7. How often do you visit Eilers Park? (Multiple Choice)

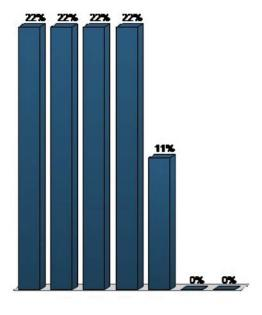
	Responses	
	Percent Count	
Weekly	12.5%	1
Monthly	50%	4
Every Few Months	12.5%	1
Several Times a Year	25%	2
About Once a Year	0%	0
Almost Never	0%	0
Never	0%	0
Totals	100%	8

12% 12% 0% 0% 0%

50%

8. How often do you visit Deep Eddy? (Multiple Choice)

	Responses	
	Percent	Count
Weekly	22.22%	2
Monthly	22.22%	2
Every Few Months	22.22%	2
Several Times a Year	22.22%	2
About Once a Year	11.11%	1
Almost Never	0%	0
Never	0%	0
Totals	100%	9

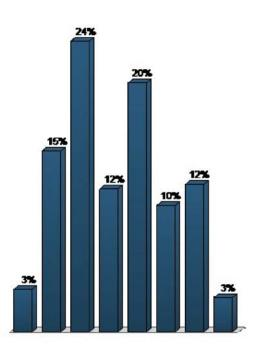


9. How often do you use the Butler Hike and Bike Trail? (Multiple Choice)

	Respo	onses
	Percent	Count
Weekly	75%	6
Monthly	25%	2
Every Few Months	0%	0
Several Times a Year	0%	0
About Once a Year	0%	0
Almost Never	0%	0
Never	0%	0
Totals	100%	8

10. What programs and amenities could Eilers Park include that would pair with a trip to Deep Eddy or the Butler Hike and Bike Trail? (select all that apply): (Priority Ranking)

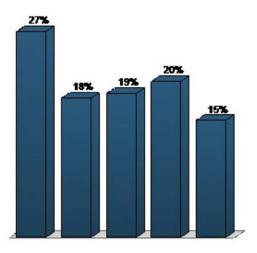
	Responses	
	Percent	Weighted Count
Grills	3.47%	10
Picnic Tables	14.93%	43
Playground	23.96%	69
Fitness Stations	11.81%	34
Shaded Seating	20.49%	59
Bottle Filling Station	10.42%	30
Gardens	12.15%	35
Other (raise your hand for a comment card)	2.78%	8
Totals	100%	288
		7



ISSUE WITH WEIGHTING

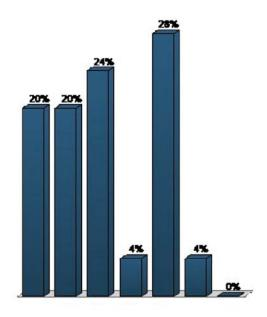
11. Eilers Park should include programs and amenities for the following age groups (select all that apply): (Priority Ranking)

	Responses		
	Percent	Weighted Count	
Children (0-12)	27.03%	90	
Teenagers (13-19)	18.32%	61	
Young Adults (20-29)	18.92%	63	
Adults (30-54)	20.42%	68	
Seniors (55+)	15.32%	51	
Totals	100%	333	
ISSUE WITH WEIGHTING			



12. What are the most important goals for Eilers Park (select your top three): (Priority Ranking)

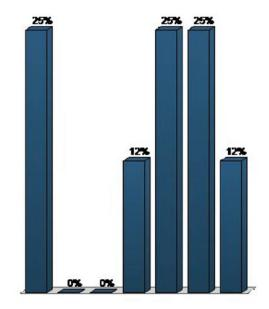
	Responses			
	Percent	Weighted Count		
Create a sense of place complementary to Deep Eddy Pool	20%	5		
Provide family and group oriented amenities	20%	5		
Incorporate nature based play elements	24%	6		
Improve site visibility and wayfinding from the parking lot	4%	1		
Increase shade cover at playground and picnic areas	28%	7		
Address invasive species	4%	1		
Other (raise your hand for a comment card)	0%	0		
Totals	100%	25		
ISSUE WITH WEIGHTING				



Page 8 of 11

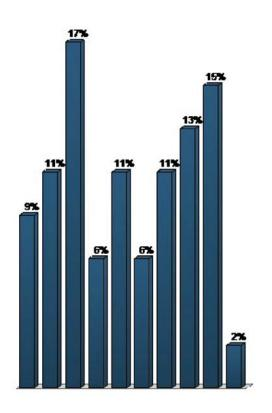
13. The material character of the playground at Eilers Park should be (select one): (Multiple Choice)

	Resp	onses
	Percent	Count
Natural (logs, stumps, rocks, stones and rope)	25%	2
Faux Natural (manufactured play features made to look like natural elements)	0%	0
Manmade (typical catalogue playground equipment)	0%	0
A combination of A and B	12.5%	1
A combination of A and C	25%	2
A combination of B and C	25%	2
Other (raise your hand for a comment card)	12.5%	1
Totals	100%	8



14. The playground at Eilers Park should provide children with opportunities to (select all that apply): (Multiple Choice - Multiple Response)

	Responses	
	Percent	Count
Balance	8.51%	4
Build	10.64%	5
Climb	17.02%	8
Dig	6.38%	3
Explore	10.64%	5
Hide	6.38%	3
Leap	10.64%	5
Slide	12.77%	6
Swing	14.89%	7
Other (raise your hand for a comment card)	2.13%	1
Totals	100%	47



15. Eilers Park should provide Adults with opportunities to (select all that apply): (Multiple Choice - Multiple Response)

	Responses	
	Percent	Count
Exercise	17.86%	5
Grill	7.14%	2
Picnic	28.57%	8
Relax / Rest	32.14%	9
Swing	14.29%	4
Other (raise your hand for a comment card)	0%	0
Totals	100%	28

